



SPAZE

Transformer Furniture
The best & coolest furniture for
better lifestyle.

SPAZE offers versatile and multifunctional furnishing solution. It provides the most creative ideas for you in urban dwellings and optimise the crunch of space in the ever-shrinking city dwellings.

"Life is always full of surprises. Transform with MOCOF, and you will feel the surprise again"

We like to think and approach **things differently** and this sets us apart from the others.

From the beginning, our vision is to offer aesthetically pleasing and Innovative products to all our customers. Since our establishment, the fond of our products has promoted us to offer more products to our customers. To date, we have a range of products that includes transformer beds, sofas, chairs, tables, lightings & clocks.

We hope you will get inspired and find something you love from us.

by MOCOF founder

SPAZE Products

Wall Bed

Murano Single | Murano Queen | Murano King Murano Desk Murano Sofa Murano Shelf

Gioco Single | Gioc

Gioco Single | Gioco Queen Gioco Sofa Gioco Desk Down Gioco Bunk

Real Sofa Bed

Orzo - 5 sizes | Orzo Infini **(new)** Orzo Hori **(new)** Duo Orzo Mini

Table

Helios (new)
Icaro (new)
Ullise (best selling)
Tavoletto
Bessy

Micro Ares Fold Markus Fahrenheit Tower Maxi

Kitchen Bora (new)


MALAYSIA NO. 1 SPACE-SAVING FURNITURE

SPAZE

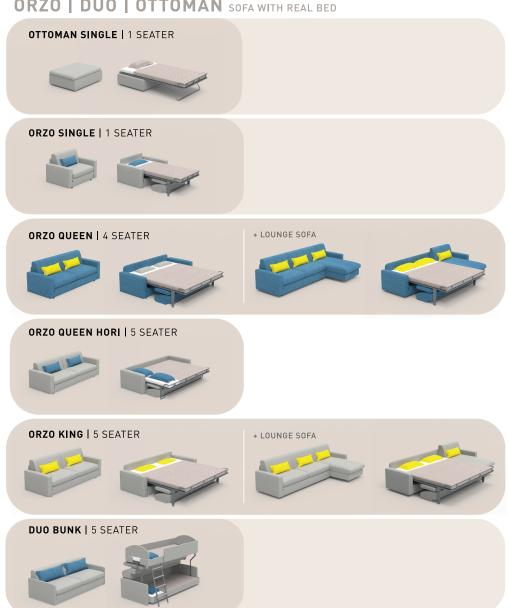
MURANO VERTICAL WALL BED SERIES



GIOCO HORIZONTAL WALL BED SERIES



ORZO | DUO | OTTOMAN SOFA WITH REAL BED



– Wall Bed Murano





Front view



Murano Single

Before transformation: W 1060 x D 450 x H 2095mm After transformation: W 1060 x D 2200 x H 2095mm





Front view



Murano Queen

Before transformation: W 1666 x D 450 x H 2095mm After transformation: W 1666 x D 2200 x H 2095mm



Front view

Side view

Murano King

Before transformation: W 1980 x D 450 x H 2095mm After transformation: W 1980 x D 2200 x H 2095mm







Murano Desk

Before transformation: W 1666 x D 980 x H 2095mm After transformation: W 1666 x D 2200 x H 2095mm







Murano Sofa

Before transformation: W 1666 x D 1270 x H 2095mm After transformation: W 1666 x D 2200 x H 2095mm







Murano Shelf

Before transformation: W 1666 x D 660 x H 2095mm After transformation: W 1666 x D 2200 x H 2095mm

— Wall Bed Gioco






Front view

Side view

Gioco Single

Before transformation: W 2050 x D 450 x H 1095mm After transformation: W 2050 x D 1190 x H 1095mm







Front view Side view

Gioco Queen

Before transformation: W 2050 x D 450 x H 1700mm After transformation: W 2050 x D 1810 x H 1700mm





Gioco Queen Sofa

Before transformation: W 2050 x D 1190 x H 1700mm After transformation: W 2050 x D 1810 x H 1700mm





Side view Front view

Gioco Desk Down

Before transformation: W 2050 x D 1060 x H 1095mm After transformation: W 2050 x D 1190 x H 1095mm



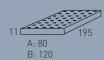




Gioco Bunk

Before transformation: W 2050 x D 600 x H 2110mm After transformation: W 2050 x D 1360 x H 2110mm















Before transformation: W 920 x D 760 x H 420mm After transformation: W 920 x D 2040 x H 440mm

_ Sofa with Real Bed







Orzo (Queen)

Before transformation: W 2100 x D 920 x H 860mm After transformation: W 2100 x D 2100 x H 860mm

Orzo Sizes









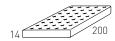






A (Single): W 1250 x D 920 x H 860 mm B (Super Single): W 1650 x D 920 x H 860 mm C (Double): W 1900 x D 920 x H 860 mm D (Queen): W 2100 x D 920 x H 860 mm E (King): W 2300 x D 920 x H 860 mm

Matress Sizes



A (Single): 75 B (Super Single): 115 C (Double): 140 D (Queen): 160 E (King): 180









Duo

Before transformation: W 2220 x D 1000 x H 800mm After transformation: W 2220 x D 1250 x H 1500mm









Orzo Infini (Queen)

Before transformation: W 2080 x D 1020 x H 860mm After transformation: W 2080 x D 2100 x H 860mm

Orzo Sizes







— 188 —

C (Double)





— 208 — — 228 —

A (Single): W 1230 x D 1020 x H 860 mm B (Super Single): W 1630 x D 1020 x H 860 mm C (Double): W 1880 x D 1020 x H 860 mm D (Queen): W 2080 x D 1020 x H 860mm E (King): W 2280 x D 1020 x H 860 mm

Matress Sizes



A (Single): 75 B (Super Single): 115 C (Double): 140 D (Queen): 160 E (King): 180

SPAZE

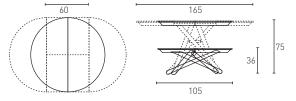
Tables

When ALL Tables Turn Intelligent

Helios new

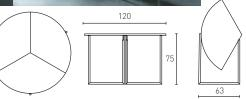


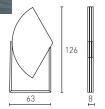
Helios, with its round top, is an extremely versatile table both in function and in design. The mechanism has been conveniently studied to transform from an alluring coffee table to a dining table, extending with ease for the family and guests. The metal base crossbreeds in a suggestive and pleasant linear visual effect.



lcaro new

Icaro will bring your expectations beyond imagination with its smart practicality. This table folds like an origami to free or decorate space following any need. A real gift for those who love dynamic and creative solutions in its house.



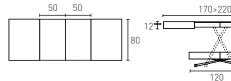


Transformable Table

Ulisse best



Our best seller, transforming coffee table, it turns into a dining table. Metal frame, gas lifting device, millimetre-adjustable height from cm 22 to cm 88, melamine, lacquered, stained wood, mortar- look or ceramic rectangular top, 2 inside extensions. Under-base wheels.

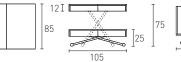


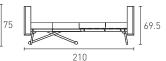
Tavoletto





Transforming coffee table, it turns into a dining table or into a bed, metal frame, gas lifting device, millimeter-adjustable height from cm 25 to cm 75, melamine, wood or mortal-look rectangular top.

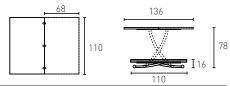




Bessy



Transforming coffee table which turns into a dining table. Metal frame, gas lifting device, millimetre-adjustable height from cm 16 to cm 78, melamine, glass, lacquered, stained wood, mortar-look or ceramic doubling top. Under-base wheels and side translation castors.



Micro



Extendable eco wooden console table with 4 extensions placed in the pivoting central leg. Aluminum telescopic mechanism and wheels under the feet for a simple use.





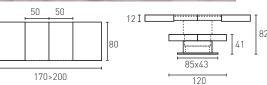
112 x 40 H. 75

112 x 40 | 330 H. 75

Ares Fold



Transforming coffee table which turns into a dining table, steel central column, gas or electric with rechargeable battery lifting device. Millimetre-adjustable height from cm 41 to cm 82, melamine, lacquered, stained wood, mortar-look or ceramic rectangular top, 2 inside extensions. Hidden under- plate castors.



Markus



Transforming coffee table. Thanks to its large dimensions, Markus enables all those activities that require a large space, such as working on a PC, looking at an iPad, writing or having a tea break, much more than a simple table.



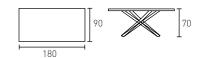


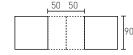


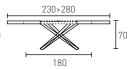
Fahrenheit



Metal frame extending dining table, top in melamine, wood with bark edges or mortar-look, 2 inside extensions.



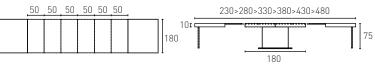




Tower Maxi



Extending dining table with metal base, top in melamine, wood or mortar- look, 6 lateral inside extensions, supporting folding legs.











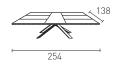
4x4 by Giulio Manzoni

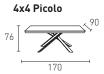
The revolutionary table designed by Giulio Manzoni wins the prestigious award - Red Dot Design Award

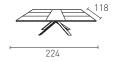
The new table 4X4 presents an exclusive opening system. The product changes its shape and outlook because of the extensions that, once opened, cross the veins of top and give an elegant leitmotif. Metal frame extendable dining table with wooden top and extensions, metal sliding mechanism.

type: dining | configuration: rectangular style: contemporary material: metal, wooden options: extending











Bora Basic

A revolution for every kitchen. Starting from the potent combination of a powerful cooktop and an effective cooktop extractor, we created BORA Basic, an attractive unit with an unusual design. This innovation is the first of its kind in the world; with its attractive price-performance ratio, it is heralding the end of the extractor hood at last. BORA Basic gives everyone the chance to enjoy the advantages of BORA – successfully taking their first steps toward a high-end kitchen. The easy-tooperate power electronics, which were specifically developed by BORA, are also a testament to the exceptional value of the compact unit.



Unique advantages for greater freedom in the kitchen.



Cooking while surrounded by fresh air



Effective and quiet



Simple cleaning



Saving energy is made easy



Quality 'made in Germany & Austria'



Design freedom without disruptive extractor hoods



A clear view when cooking



BORA induction glass ceramic cooktop with 4 cooking zones and a cooktop extractor recirculation

Cooktop:

- Power setting
- Automatic cut out
- Timer function
- Residual heat display
- Pan size recognition
- Childproofing feature

Extraction system:

- Power control via touch
- Automatic continued running (10 min.)
- Automatic safety shut down
- Filter service display
- Please note that induction cooktops require special induction - capable cookware.
- Connection cables must be made available on - site.



BORA surface induction glass ceramic cooktop with 4 cooking zones and a cooktop extractor recirculation

Operation:

• Touch-operated round slide control

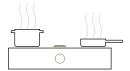
Cooktop:

- Automatic heat up function
- Bridging function
- Power setting for all cooking zones
- Timer function
- Residual heat display
- Pan size recognition
- Pause function
- Heat retention function
- Childproofing feature
- Safety shut-down
- Power management is only possible at the front or rear on each side

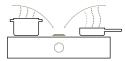
Extraction system:

- Energy-saving fan (EC-motor)
- Freely adjustable power control
- Automated cooktop extractor function
- Automatic after-run
- Safety shut-down
- Filter service display
- Interface for external devices via Home In or Home Out
- Power setting

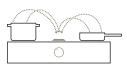
The BORA principle. Or - physics can be so ingenious.



Cooking vapours rise at a maximum speed of one metre per second.



The BORA cooktop extractor draws off the vapours in a download direction at about four metres per second.



The higher cross flow suctions away cooking vapours and odours effectively and directly at the cooktop.



Bora Professional

Functionality meets design.
When the need for functionality meets a strong appetite for design, the ambitious cook chooses BORA Professional. The BORA Professional cooktop extractor system boasts: our largest selection of the most powerful cooktops – extra-deep at 54 cm, the cooktop extractor, rotary knobs made of solid stainless steel, and a variety of options that gives you extraordinary design freedom.

BORA Professional is a combination of a high-quality extractor and powerful, extra-deep cooktops.





PL540E BORA Cooktop Extractor

- Freely adjustable power control
- Power control using solid stainless steel control knob
- Integrated cover flap
- Installation type: flush and surface-mounted
- Stainless steel grease filter
- Cooking sone indicator
- Automatic after-run
- Filter service displaySafety shut-down
- Interface for external devices via Home In or Home Out
- Ability to connect two BORA fan modules



PFI11

BORA surface induction glass ceramic cooktop with 2 cooking zones

- Heat retention level
- Power setting
- Bridging function
- Residual heat display
- Pan size recognition
- Automatic pre cook valve
- Digital power display on the cooktop
- Childproofing feature safety deactivation
- Please note that with induction cooktops, induction-compatible cookware must be used.
- Ensure that there is sufficient ventilation below the induction cooktop.



PT11

BORA Tepan stainless steel grill with 2 cooking zones

- Full surface Tepan stainless steel grill with 2 cooking zones
- 6 mm deep drawn, brushed stainless steel with rounded interior edges for easy cleaning
- Freely adjustable temperature regulation of both cooking zones separately possible
- Childproofing feature

Bora Professional Revolution 2.0

The symbiosis of innovation, aesthetics and effectiveness

The new BORA Professional was developed on the premise of combining simplicity, functionality and optimum performance in a single, electronically controlled system. The heart of the Revolution 2.0 is the user interface which allows the cooktops and the cooktop extractor to communicate with one another. This enables us to achieve optimum user friendliness and outstanding effectiveness. Everything is made possible by an intelligent control knob: from power control to the various function programmes to the temperature indicator.



Bora Professional 2.0

BORA Professional is a system solution that offers uncompromising quality in every last detail. The innovative EC motor technology enables class A++ energy efficiency.

- The motor and cooktop extractor come as a compact unit for floating worktops
- Minimum installation height of 199 mm for compact systems enables the greatest design freedom
- Electrically controlled extraction flap on the cooktop
- Largest selection of powerful cooktops with an impressive depth of 54 cm and 20% more net cooking surface area than conventional cooktops
- Deeper-set gas cooktops with the highest efficiency even when operated with gas
- Intelligent control knob with integrated function programmes
- Cooktop and cooktop extractor communicate with one another for optimum performance
- Maximum net cooking surface area thanks to knob operation
- Simple cleaning thanks to the wide extraction opening and easily removable filter and tray
- Optimum grease particle capture rate and 100% functional guarantee on the complete BORA system

Components of the BORA Professional 2.0 sets
The BORA Professional 2.0 sets – cooktop extractor
system with two cooktops

BENEFITS TO YOU: one order number, one price.

- The latest motor technology, low-noise EC motors
- Maximum storage space in the floor unit through a low appliance height of only 199 mm
- Compact unit with integrated fan enables floating wortops and low plinth heights
- Extra-deep 54 cm cooktops provide space for two very large pots or pans to sit one behind the other
- Large flat 230 x 460 mm induction cooking zones [PKASFI and PKASFIT set]
- Powerful tepan cooktop with precise temperature regulation, cleaning function and optimum heat distribution through micanite surface heating elements [PKASFIT set]
- Automatic-opening electric cover flap with integrated sensor
- Intelligent control knob with integrated function programmes and digital display
- Stainless steel grease filter in proven BORA quality amaterials, dishwasher-safe
- Can be surface-mounted or flush-mounted
- Suitable for recirculation or exhaust mode
- Recirculation: can be combined with BORA ULB1 or ULB3 air
- Exhaust air:
 can be combined with the BORA Ecotube duct system
 and the BORA 3box wall sleeves purification box



Cooktop Extractor System PKAS BORA Pro 2.0 Cooktop Extractor

- Control knob for power control
- Power display
- Electrical cover flap
- Cover flap sensor
- Stainless steel grease filter
- Grease filter sensor
- Automatic cooktop extractor function
- Automatic after-run
- Filter service display
- Interface for external devices
- Safety shut-down
- · Ability to connect an additional
- BORA Universal fan module



Cooktop PKFI 11

BORA Pro 2.0 surface induction glass ceramic cooktop with 2 cooking zones

- Heat retention function
- Power setting
- Bridging function
- Residual heat display
- Pause function
- Timer function
- Configuration menu
- Rotation by 180° possible during installation
- Cooking zone indicator on the control knob
- Demo mode
- Pan size recognition
- Automatic heat-up function
- Digital power display on the control knob
- Childproofing feature
- Safety shut-down
- Please note that inductioncompatible cookware must be used on induction cooktops
- Make sure that the area below the induction cooktop is sufficiently ventilated



PKT11

BORA Pro 2.0 Tepan stainless steel grill with 2 cooking zones

- Full-surface Tepan stainless steel grill with two cooking zones
- 4 mm deep-drawn and brushed
- stainless steel with rounded inner corners for simple cleaning
- Power setting
- Bridging function
- Residual heat display
- Pause function
- Timer function
- Configuration menu
- Cooking zone indicator on the control knob
- Demo mode
- Automatic heat-up function
- Digital power display on the control knob
- Cleaning function
- Childproofing feature
- Safety shut-down
- Make sure that the area below the Tepan cooktop is sufficiently ventilated.

The BORA principle.
Or – physics can be so ingenious.



PKA1FF BORA Professional 2.0 stainless steel grease filter



UGPC1 BORA grill pan, Ceran
UGPI1 BORA grill pan, induction



PTTS1 BORA tepan scraper



BORA glass ceramic scraper

Home Decor

Lighting | Accessories | Chairs | Plants



Mocof Home decor Products

Lighting

Flyte

Flyte Magnus Flyte Buckminster Flyte Manhattan 2.0

Plumen

Plumen 001 Led *(new)* | Plumen 001 Plumen 002 Plumen 003 Watt Nott

Mr. Maria

Miffy First Light Miffy Miffy Dream Brown

Chairs

Flux

Flux Flux Junior Flux Pop

FlexibleLove

Flexiblelove Sandstone Flexiblelove Marble Flexiblelove Lava *(new)*

Urban Indoor Plants Boskke

Boskke Planter Recycled Boskke Cube



FLYTE is a levitating light which hovers by magnetic levitation and is powered through the air. Designed in Sweden, the FLYTE base is made of quarter-sawn oak, ash and walnut wood finishes. We want your FLYTE to look good, feel good and last a long time. We use energy efficient LEDs rated at about 50,000 hours. That's 12 hours a day for 11 years!











Magnus

Royal

Manhattan

Buckminster

lifetime: 50 000 hours | efficiency: 16lm/w max brightness: 60 lumens power adapter: 15 volts us/eu/uk/au plug global voltage compatible: 100 - 240v

usage: indoor use only

weight of base: 500 grams / 1.10 pounds

base dimensions: 126mm x 126mm x 30mm | 5.0inch x 5.0inch x 1.2inch

lightbulb dimensions: 140mm x 70mm x 45mm

levitation height: 15mm-17mm

PLUMEN

PLUMEN The world's first designer energy saving light bulb. It spends 80% less energy and last 8 times longer than the traditional light bulb. It is environment friendly.



001

Plumen 001 (New LED)

- 11watt
- 720 Lumen
- E27 screw fitting
- Warm White light



Plumen 001

- 15watt
- 820 Lumen
- E26 Or E27 screw fitting
- Warm White light





Cable length: 2 metres Lamp holder: E27 screw fitting Drop cap material: Metal









- 4 watt
- 245 Lumen
- E27 screw fitting
- Warm white light (dimmable)







Set includes: Drop Hat Shade (A) + Plumen Original 001/002 + A Drop Hat Pendant Set

LED Light Bulb



The Plumen 003 is not just beautiful to look at, it makes you and your surroundings look beautiful too. A hybrid lamp that combines the functional benefits of a spotlight with the warm, flattering omnidirectional glow of an accent light; the 003 is a new format of LED bulb.

The 003 is a centrepiece lamp that creates an atmosphere as the focal point of any interior; the jewelled facets sparkle and there's a magical feel in the reflected light. It's perfect to be hung over a dining table, bar or bedside cabinet. The Plumen 003 was designed by HULGER, Claire Norcross and Marie Laure Giroux.



Plumen 003

- 250 Lumen
- 10.000 Hours lifetime
- 6.5W
- Dimmable
- 2400k

- CRI > 90
- Available in E27 or E26
- Available in 230v and 120v
- UL and CE certified



Wilbur type: Ps60

Drop Top

Lamp Shade

Plumen Original 001/002 +

A Drop Cap Pendant Set

Set includes: Drop Top Shade (A) +

fitting: E27 dimmable: Yes life: 25000 hours dimensions: 115 x 63mm





Winnie type: B35

dimmable: Yes life: 25000 hours



WattNott

Filament Led Light Bulb Range

WattNott has its own unique identity but, as part of the Plumen family, follows the same ethos of design-led energy saving lighting. WattNott takes classic bulb shapes, adds a contemporary design twist and displays them in playful packaging.







fitting: E14 dimensions: 96 x 35mm





Whirly Wyatt

type: G95 fitting: E27 dimmable: Yes life: 15000 hours dimensions: 130 x 95mm









Willis type: St64

fitting: E27 dimmable: Yes life: 25000 hours dimensions: 142 x 64mm



Whirly Willis

type: St64 fitting: E27 dimmable: Yes life: 15000 hours dimensions: 135 x 60mm



Wanda type: A60

fitting: E27 dimmable: Yes life: 25000 hours life: 15000 hours dimensions: 102x 60mm



type: A60 fitting: E27 dimmable: Yes

Whirly Wanda

dimensions: 108x 60mm



MrMacia®

'To create with love for a loving home, designs that celebrate innocence' - Mr. Maria Where there is light there are shadows, but there's no need to fear. The elusive Mr Maria will always be there, keeping a watchful eye on his family shining bright.







reddot design award

Miffy First Light

measument: 15w x15d x30h(cm) weight: 1kg color: white lamp type: LED dimmer: step





Miffy Small | Miffy XL

measument: 25w x 25d x 50h(cm) 40w x 40d x 80h(cm) weight: 2kg | 5kg

weight: 2kg | 5kg color: white lamp type: LED dimmer: stepless





Miffy's Dream

measument: 45w x 45d x 53h(cm) weight: 3kg color: white lamp type: LED dimmer: non





Brown (new) Small | XL

measument: 30(cm) | 50(cm) weight: 2kg | 5kg color: white lamp type: LED dimmer: stepless The award-winning Dutch design. Looks like a giant envelope; turns into a designer chair. One craftily cut piece of sustainable polypropylene; eight modern colours to choose from; zero tools necessary. Simple.



Flux Chair

weight: 5kg weight limit: 160kg material: weatherproof polypropylene Colour: available in 8 colours



Flux Pop

weight: 2.1kg weight limit: 140kg material: weatherproof polypropylene Colour: available in 7 colours



Flux Junior weight: 2.3kg weight limit: 90kg material: weatherproof polypropylene Colour: available in 6 colours



гение*Голь

FlexibleLove is a medium of self-expression. Supported by a unique honeycomb structure, FlexibleLove expands and folds with creative ease, transforming any area into an interplay of space and your aesthetic vision.








available in

Flexiblelove Lava (new) | Sandstone | Marble Flexiblelove Earth 08 | Earth 16 Flexiblelove White 16 | Virgin 20

boskke

Boskke (meaning 'little forest' in old English). To introduce abundant plant life into the cities we live in, through creating beautiful, functional gardening products that understand the challenges of city living



Sky Planter Recycled







Boskke Sky Planter Recycled

Small: 13cm(h) x 9.5cm(w) Medium: 19cm(h) x 14cm(w) Large: 25cm(h) x 18cm(w) Colour: Black, Pink, Clear, White

Cube







Boskke Cube

Small: 12cm(h) x 12cm(w) Large: 16cm(h) x 16cm(w)

Boskke Cube

Triple: 12cm(h) x 32.5cm(w)

Highlighted project with:

MALAYSIA

Kuala Lumpur

Client: Berjaya Land Berhad







Selangor

Client: Paramount Property (Glenmarie) Sdn.bhd







Johor Bahru

Client: Daiwa-Sunway Development







Kota Kinabalu

Client: SP Setia Berhad







SINGAPORE

Singapore

Client: REJENCY Holdings Pte Ltd





Developer Client: Berjaya | BRDB | Daiwa House | Exsim | Ibraco | JKG Land | OSK | Paramount | SDB | Setia | Skyworld | Sunway Iskandar | Sunway | Tropicana



























Our Specialty



Free Consultation



Free 2D Drawing in 30 minutes



Design & Build

Headquarter Showroom (KL)

67 - 610, Bangunan Perdagangan D7 800 Jalan Sentul, 51000 Kuala Lumpur, Malaysia +613 2731 4568 | +6112 683 9300

Johor Bahru Showroom (DJ&CO Lifestyle by MOCOF)

28, Jalan Maju, Taman Pelangi 80400 Johor Bahru +6016 798 8269

Babakagu by Nostaloft (BSC)

Lot S7 & S8, 2nd Floor, Bangsar Shopping Centre (BSC No 285, Jalan Maarof, 59000 Kuala Lumpur, Malaysia +616 572 0500 I +603 7731 6538

Harvey Norman Singapore (Millenia Walk)

9 Raffles Boulevard, Millenia Walk Singapore

H+603 2731 4568 | +6012 483 9300 sales@mocof.com.my www.facebook.com/myMocof youtube channel: Mocof sdn bhd

www.mocof.com.mv

Honorable project with developer:





























